Do It Yourself Boundary Revisions

Dr. Kari Monsees, Raymore-Peculiar School District MASA/MOSPRA Spring Conference April 5, 2018

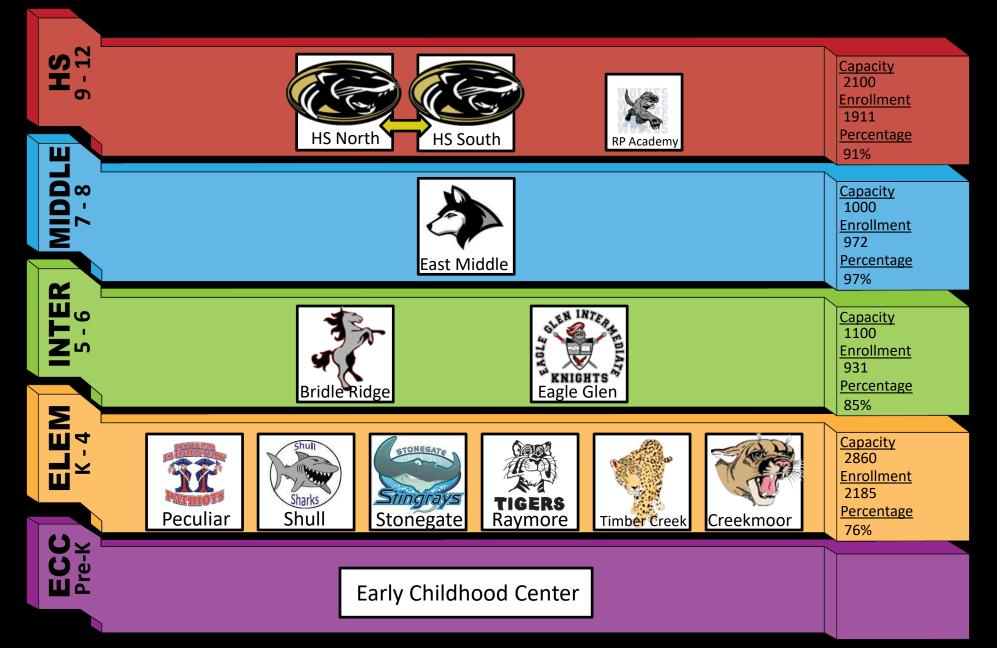
Overview

Background – Long Range Facility Plan Committee process Timeline/meeting agendas Technical/data support Community engagement/feedback Communication approach Final steps/lessons learned

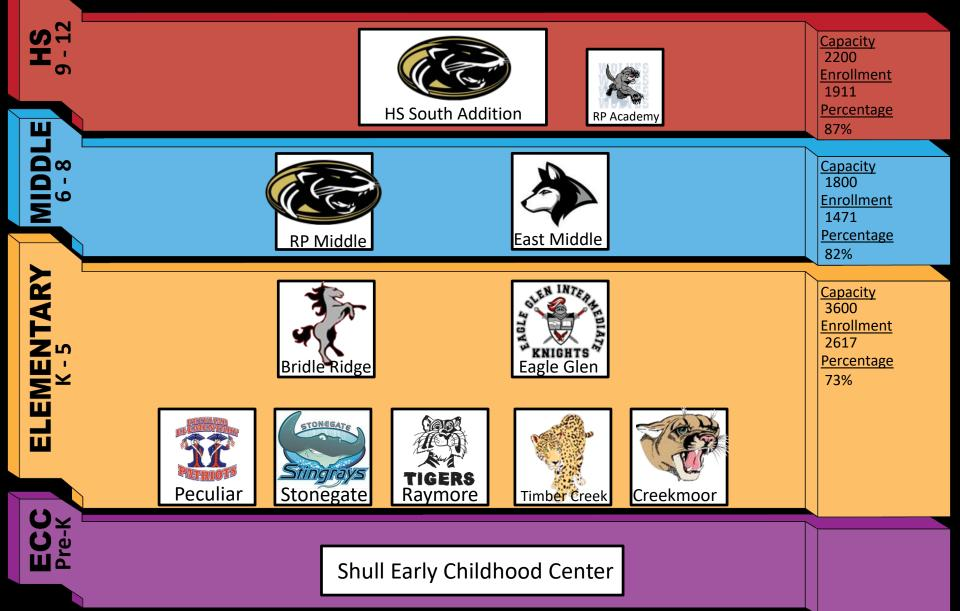
Background & Context

Facility plan BOE approved Sept. 2015
Bond issue approved April 2016
HS construction began late May 2016
Attendance boundary revisions – goal Dec. 2016 BOE approval
New alignment for August 2017

Current Grade Configurations



Long Range Facility Plan Large High School Addition / Modified Grade Configurations



Grade Configuration Adjustment

Current Grade Configuration	2017-18 Grade Configuration
K-4	K-5
5-6	6-8
7-8	9-12
9-12	

- Reduces one transition between buildings
- Increases building use efficiency
- Renovations required for Bridle Ridge & Eagle Glen to be converted to K-5 (student restrooms, playgrounds, furnishings)
- Contingent upon completion of HS addition

Facility Plan Implementation Timeline

Approximate Date	Action Step
April 2016	Voter approval of bond issue
June 2016 to August 2017	Construction of HS addition
September to November 2016	Attendance boundary committee work
December 2016	BOE approval of attendance boundaries for 2017-18
January to March 2017	Design work for BR, EG, and Shull renovations
January 2017	Notify families of school assignments for 2017-18
February 2017	Complete staff reassignments as needed for 2017-18
April 2017	Award bids for summer renovations - BR, EG, Shull
August 2017	Start of school in new configuration

Committee Membership

- Solicited community volunteers through a google form
 - Meeting dates/time/location predetermined
 - Gave a general charge of committee
 - Asked for number of meetings they could attend
- Selected participants by attendance area/subdivisions
 - 3 per elementary/intermediate, 6 from middle school
 - 30 parents total, 2 BOE members, 7 cabinet team members, 4 technical support
 - Non-selected members were told they could attend and observe

Committee Logistics

- Data binder for each participant
- Six working groups (tables)
- Cabinet member at each table
- Shared google documents to gather feedback
- Snacks for each meeting (pizza at final meeting)
- Received permission to share membership list on website

Committee Charge

The Board asks the committee to analyze data, review solutions, seek appropriate community feedback and ultimately make a new boundary recommendation to the Board by December of 2016. The charge to the committee is to work under these guiding principles:

- 1. The boundary should support strong educational programming at each school for an equitable experience for each child.
- The grade configuration for the District shall be K-5, 6-8, 9-12 with Shull as the new Early Learning Center per the approved Long Range Facility Plan.
- 3. The boundary should accommodate future growth using the most current data available.

Timeline (See Handout)

Meetings on 1st and 3rd Tuesdays (5-7pm)
 September – background, data review
 October – define options, gather feedback

November – review feedback, refine proposal and submit to BOE

December – BOE approval

Welcome & Introductions

- Background Long Range Facility Plan
- Committee Charge
- Timeline
- Operating Norms
- Data Needed
- Criteria Prioritization

Welcome

- Recap of Last Meeting
- Confirm Boundary Criteria Priorities
- Data Review
- Draft Target Enrollments (K-5 Schools)
- Conceptual Starting Point for K-5

Welcome

- Recap of Last Meeting
- Data Review

Draft Elementary Boundary Scenarios

- Welcome
- Recap of Last Meeting
- Reach Consensus on Elementary Boundaries
- Explore Middle School Boundaries
 - Review Projected Enrollment and Demographic Information
 - Middle School Adjustment Calculator
- Gaining Feedback from our Community

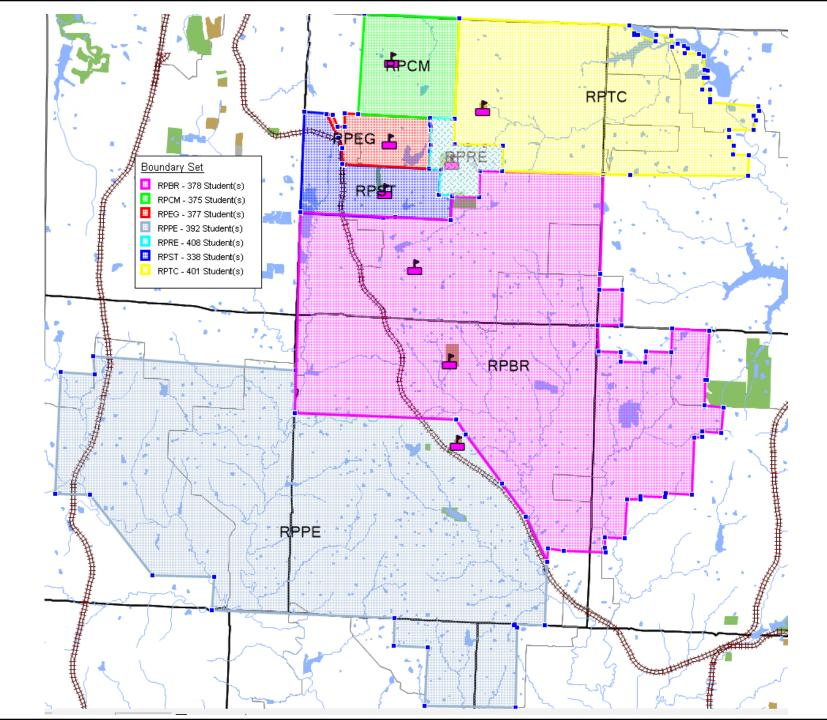
- (Skipped one planned meeting while gathering stakeholder feedback)
- Welcome
- Review Survey Feedback (sent electronically prior to meeting)
- Respond to Frequently Asked Questions
- Finalize Recommendations

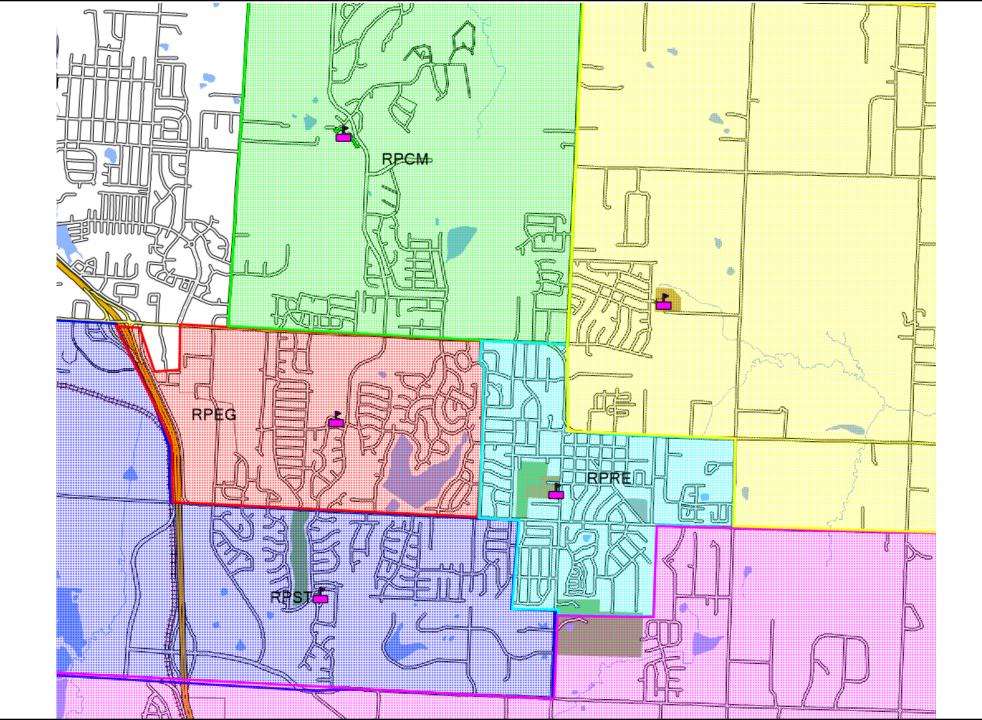
Data Collected/Provided

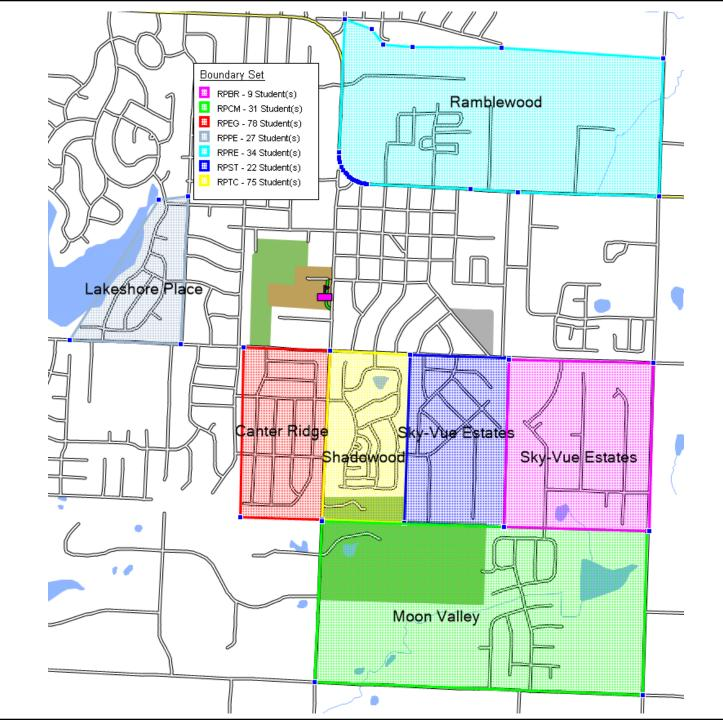
Current enrollment figures Projected future enrollments Old demographic study (2011-12 data) Building capacities Residential development information Building enrollment targets for 2017-18

Technical Aspects of Process

- Bus contractor utilizes TransFinder
- District purchased extra user license to access and utilize
- Tech department generated maps through TransFinder based on input, then combined with SIS information to generate demographic profiles
- Used city housing profile data to help target lower starting enrollments in higher growth areas
- Architect helped create/print draft boundary maps/boards for feedback and detailed final versions
- City of Raymore GIS employee produced finalized detailed maps







Boundary Criteria Priorities:

Highly Important Criteria

- Contiguous attendance areas
- Demographic balance considerations
- Keeping neighborhoods intact

Boundary Criteria Priorities:

Moderately Important Criteria

- Projected boundary duration/space for projected enrollment
- Efficient building utilization
- Transportation considerations

Boundary Criteria Priorities:

Less Important Criteria

- Feeder system considerations
- Fiscal considerations (Capital and/or Operational)
- Use major arterial roadways to divide attendance areas

Stakeholder Feedback

Coincided with fall Parent-Teacher conferences Advertised through all communication channels Poster boards at each school location (K-8) Handout with link & QR code to feedback survey Shared content with principals to send out as well Survey open for approximately 12 days Open-ended question for feedback

Stakeholder Feedback

- Approximately 150 responses
- 40% Looks good!
- 40% Don't move my kid!
- 20% Miscellaneous observations & questions
- Used to develop FAQ document

Ongoing Communication

Dedicated page on websiteMeeting summaries posted

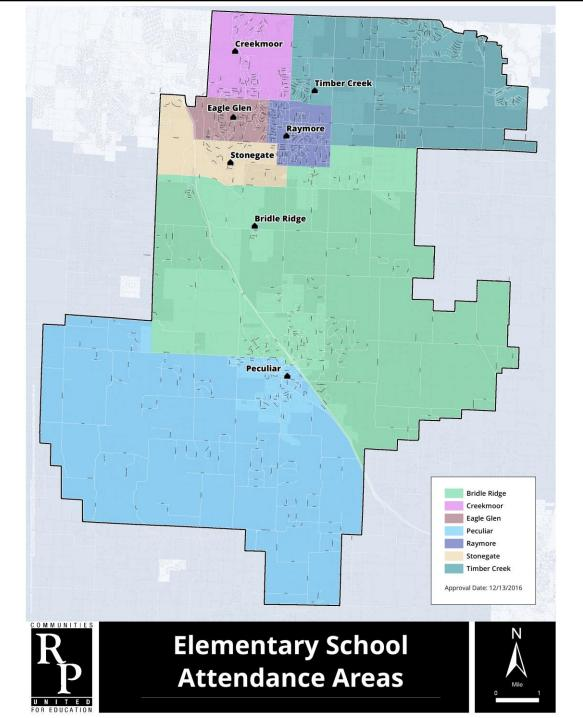
- Regular updates through social media and all electronic communication
- Progress reports at each Board meeting
- Promotion of final boundaries

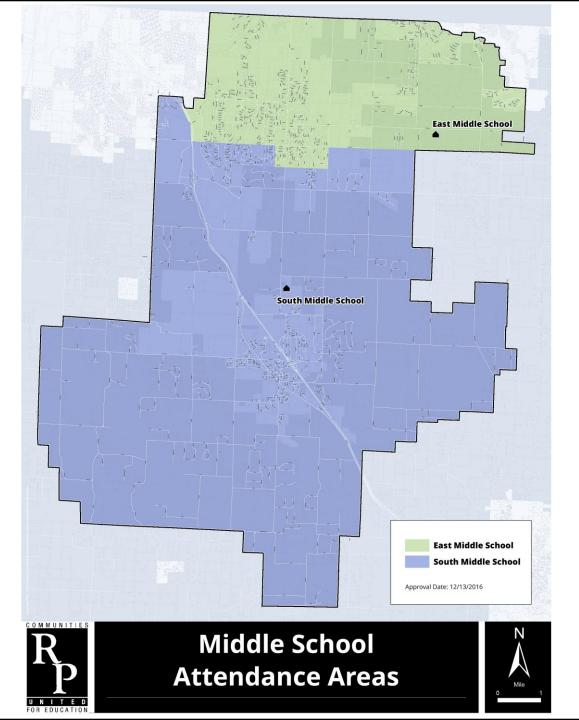
Notice letters to families with transportation eligibility information

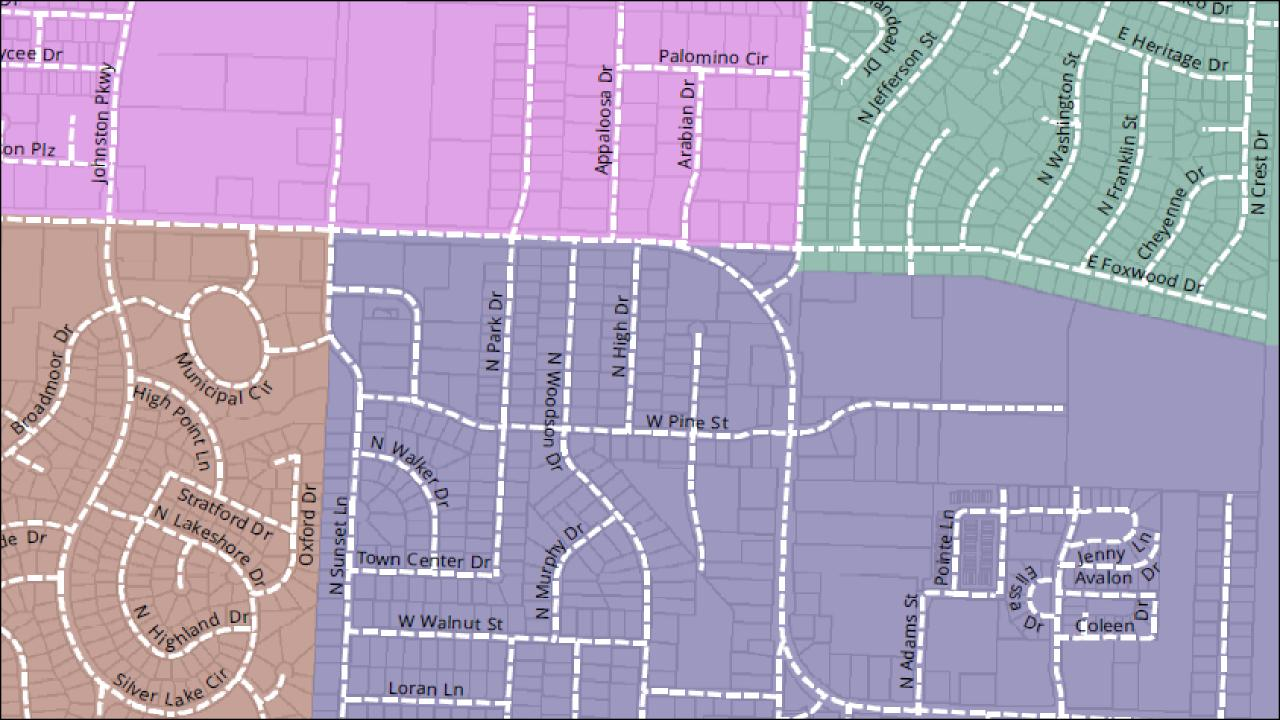
Final Steps

Produce high quality maps

- Educate building office staff on maps
- Share FAQ document repeatedly
- Schedule open house and orientation events to ease the transition
- Make staffing adjustments for new boundaries







Lessons Learned

- Adjusting transportation eligibility was more problematic than the boundary change
- Parents don't always read their letters from school
- Staff members can sometimes be the most challenging committee members
- Tell them what you are going to do, tell them as you are doing it, then tell them what you did, and then tell them again

Lessons Learned

 Avoid grandfathering to the extent possible
 Identify locations for specialized programs afterwards

- Start working on new bus routes early
- Match summer school programs to new building configuration
- Good committee members often make good board candidates



<u>http://www.raypec.k12.mo.us/1072/Attenda</u> <u>nce-Boundary-Committee</u>

kari.monsees@raypec.org